



Corporate Presentation

November 2020

Disclaimer

This presentation has been prepared for general information purposes in respect of IDBI Bank Limited ("Bank") together with its subsidiaries (together, with the Bank, the "Group") only, without regard to any specific objectives, suitability, financial situations and needs of any particular person and does not constitute any recommendation or form part of any offer or invitation, present or future, directly or indirectly, in any manner, or inducement to sell or issue, or any solicitation of any offer to purchase or subscribe for, any securities of the Bank in any jurisdiction, nor shall it or any part of it or the fact of its distribution form the basis of, or be relied on in connection with, any contract or commitment therefor. In particular, this presentation and the information contained herein do not constitute or form part of any offer of securities for secle in the United States and are pursuant to registration or an exemption from the registration requirements of the U.S. Securities Act of 1933, as amended. This presentation does not solicit any action based on the material contained herein. No public offering of securities will be made into the United States.

Nothing in this presentation is intended by the Group to be construed as legal, accounting, investment or tax advice.

This presentation only contains general, summary and selected information about the Group, it may omit material information about the Group and is not a complete description of the Group's business and the risks relating to it. This presentation has not been approved and will not or may not be reviewed or approved by any statutory or regulatory authority in India or in any other jurisdiction or by any stock exchange in India or in any other jurisdiction.

This presentation contains certain forward-looking statements relating to the business, financial performance, strategy and results of the Group and/ or the industry in which it operates. Forward-looking statements are statements concerning future circumstances and results, and any other statements that are not historical facts, sometimes identified by the words including, without limitation "believes", "expects", "predicts", "intends", "projects", "plans", "estimates", "dinsin, "foresees", "anticipates", "targets", and similar expressions. The forward-looking statements, including those cited from third party sources, contained in this presentation are based on numerous assumptions and are uncertain and subject to risks. A multitude of factors including, but not limited to, changes in demand, competition and technology, can cause actual events, performance or results to differ significantly from any anticipated development. Neither the Group nor its affiliates or advisors or representatives nor any of its or their parent or subsidiary undertakings or any such person's officers or employees guarantees that the assumptions underlying such forward-looking statements are free from errors nor does either accept any responsibility for the future accuracy of the forward-looking statements contained in this presentation or the actual occurrence of the forecasted developments. Forward-looking statements speak only as of the date of this presentation and are not guarantees of future performance. As a result, the Group expressly disclaims any obligation or undertaking to release any update or revisions to any forward-looking statements in this presentation as a result of any change in expectations or any change in expectations or conditions, statements or which these presentations and materials have been subject to routine rounding off and accordingly figures shown as total in tables and diagrams may not be an arithmetic aggregation of the figures that precede them.

This presentation has been prepared by the Bank based on information and data which the Bank considers reliable, but the Bank makes no representation or warranty, express or implied, as to and no reliance should be placed on, the fairness, accuracy, completeness or correctness of the information contained herein, or any statement made in this presentation. The presentation has not been independently verified. The Bank, each member of the Group and their respective directors, advisers and representatives do not accept any liability for any facts made in or omitted from this presentation. To the maximum extent permitted by law, the Bank, each member of the Group and their respective directors, advisers and representatives disclaim all liability and responsibility (including without limitation any liability arising from negligence or otherwise) for any director indirect loss or damage, how so ever arising, which may be suffered by any recipient through use of or reliance on anything contained in or omitted from or otherwise arising in connection with this presentation.

The information contained in and the statements made in this presentation should be considered in the circumstances prevailing at the time. There is no obligation to update, modify or amend such information or statements or to otherwise notify any recipient if any information or statement set forth herein, changes or subsequently becomes inaccurate or outdated. The information contained in this document is provided as at the date of this document and is subject to change without notice.

This presentation is for information purposes only and is not a prospectus, a disclosure document, a statement in lieu of a prospectus, an offering circular, an advertisement or an offer document under the Companies Act, 2013, as amended, the Securities and Exchange Board of India (Issue of Capital and Disclosure Requirements) Regulations, 2018, as amended, or any other applicable law in India or in any other jurisdiction. No part of this presentation, nor the fact of its distribution, should form the basis of, or be relied on in connection with any contract or commitment or investment decision whatsoever.

This presentation is strictly confidential and may not be copied or disseminated, re-distributed, published or advertised in any media, website or otherwise, in whole or in part, and in any manner or for any purpose. Any unauthorized use, disclosure or public dissemination of information contained herein is prohibited. No person is authorized to give any information or to make any representation not contained in or inconsistent with this presentation and if given or made, such information or representation must not be relied upon as having been authorized by any person. Failure to comply with this restriction may constitute a violation of the applicable securities laws. Neither this document nor any part or copy of it may be distributed, directly or indirectly, in the United States. The distribution of this document in certain jurisdictions may be restricted by law and persons in to whose possession this presentation comes should inform themselves about and observe any such restrictions. Accordingly, any persons in possession of the aforesaid should inform themselves about and observe any such restrictions. In particular, this presentation may not be transmitted or distributed, directly or indirectly, in Canada or Japan, not is it intended for general circulation in the United States. By reviewing this presentation (i) in the United States, you confirm that you are permitted under the laws of your jurisdiction to receive this presentation. By reviewing this presentation, you agree to be bound by the foregoing limitations.

Information contained in a presentation hosted or promoted by the Group is provided "as is" without warranty of any kind, either expressed or implied, including any warranty of fitness for a particular purpose.

By accessing this presentation, you accept this disclaimer and any claims arising out of or in connection with this presentation shall be governed by the laws of India and only the courts in Mumbai, India, and no other courts shall have jurisdiction over the same.



Contents

IDBI Bank Overview **Key Business Highlights** Covid-19 Related Policy Reforms Strengths **Strategies** Annexures



IDBI Bank Overview



IDBI Bank – Journey so far...

Set qu as of subsidiary RBI under an Act of Parliament as the financial apex institution in the area of industrial financina and development

IDBI transfers its export financing function to EXIM Bank which was established with 100% GOI shareholding under Export Import Bank of India Act 1981

IDBI Act 1964 amended to permit private ownership up to 49%

Set up a private sector Bank: "IDBI Bank Limited" for rendering commercial banking services IDBI transforms from a DFI into a full-service commercial bank along with a continued mandate for development financing under the name of IDBI Ltd

Amalgamation of United Western Bank and IDBI Ltd. LIC of India completed acquisition of 51% controlling stake in IDBI Bank on January 21, 2019, making it the majority shareholder of the Bank



Ownership transferred to GOI from RBI. Designated principal FI for coordinating the working of institutions at notional & state levels engaged in financing, promoting & developing industry

SIDBI was set up as a wholly owned subsidiary of IDBI under an Act of Parliament Domestic IPO, Government stake reduced to approximately 72% Amalgamation of IDBI Bank Ltd., its erstwhile subsidiary, and IDBI Ltd.

Merger with its subsidiaries, IDBI Home finance and IDBI Gilts with itself

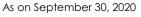


Overview

Introduction

- Diversified financial services group offering a wide range of banking and financial services to corporate and retail customers throughout India
- The Bank was controlled by the Government of India since its founding for over five decades
- Following the Life Insurance Corporation of India's acquisition of a 51% controlling interest in the Bank, the RBI reclassified the Bank as a private sector bank

Distribution Reach





1.887 Total **Branches**



Offshore Banking Unit (GIFT-City, Gandhinagar)



3.467 **ATMs**



Overseas Branch (Dubai)



773 Cities & 35 States & UTs

Business Segments



Corporate

- Proiect Finance
- Working Capital **Assistance**

Retail

- Retail Assets
- Retail Liabilities
- Card Products
- Bancassurance
- Third Party Distribution

Treasury

- Money market instruments
- Fixed income instruments
- Foreign exchange
- Derivatives and equities tradina

Awards & Accolades



#1 most trusted brand in India for the year 2020 in the "Financial Services (Private Banks)" category - Reader's Digest Trusted Brand awards



Ranked 13th among 51 Indian banks and financial institutions as a result of the progress it has made in digital banking, according to MeitY



Conferred BFSI Award under Digital Financial Inclusion category at 4th India Banking Reforms Conclave 2019



Value creation through Investments in Financial Sector & Subsidiaries

Architect of Indian Financial Sector

- Policy bank for the Government of India in the area of industrial and infrastructure development
- Institution builder -Two of the existing DFIs EXIM Bank and SIDBI were carved out of IDBI

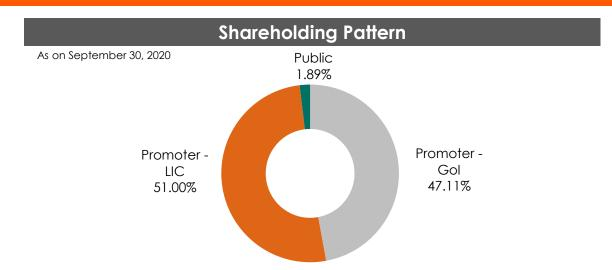
Subsidiaries & Joint Ventures

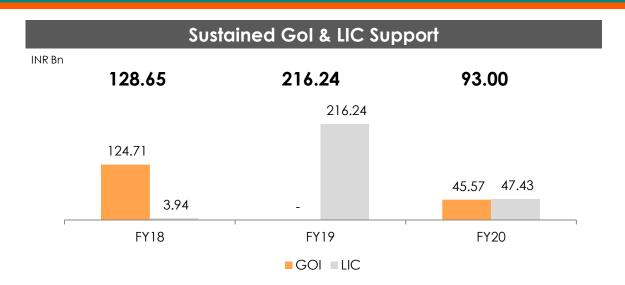
Name of Company	% Holding	Line of Activity
IDBI Capital Market & Securities Limited	100%	Merchant Banking & Retail Broking
IDBI Intech Limited	100%	Technology Service Provider
IDBI MF Trustee Company Ltd.	100%*	Trustees of MF
IDBI Asset Management Limited	66.67%*	Asset Management Co.
IDBI Trusteeship Services Limited	54.70%	Trusteeship
IDBI Federal Life Insurance Company Limited	48%*	Life Insurance

^{*}The Bank's board of directors on November 8, 2019 approved divestment of the Bank's entire equity stake in IDBI Asset Management Ltd and IDBI MF Trustee Company Limited to Muthoot Finance Ltd. pursuant to a share purchase agreement which has since been executed on November 22, 2019. Further, the board of directors on June 26, 2020 approved divestment of the Bank's stake in IDBI Federal Life Insurance Company Limited to the extent of 23% to Ageas Insurance International NV and 4% to the Federal Bank Limited pursuant to a share purchase agreement which has since been executed on August 5, 2020. Regulatory approvals for completion of transaction is being contemplated.



Strong Parentage

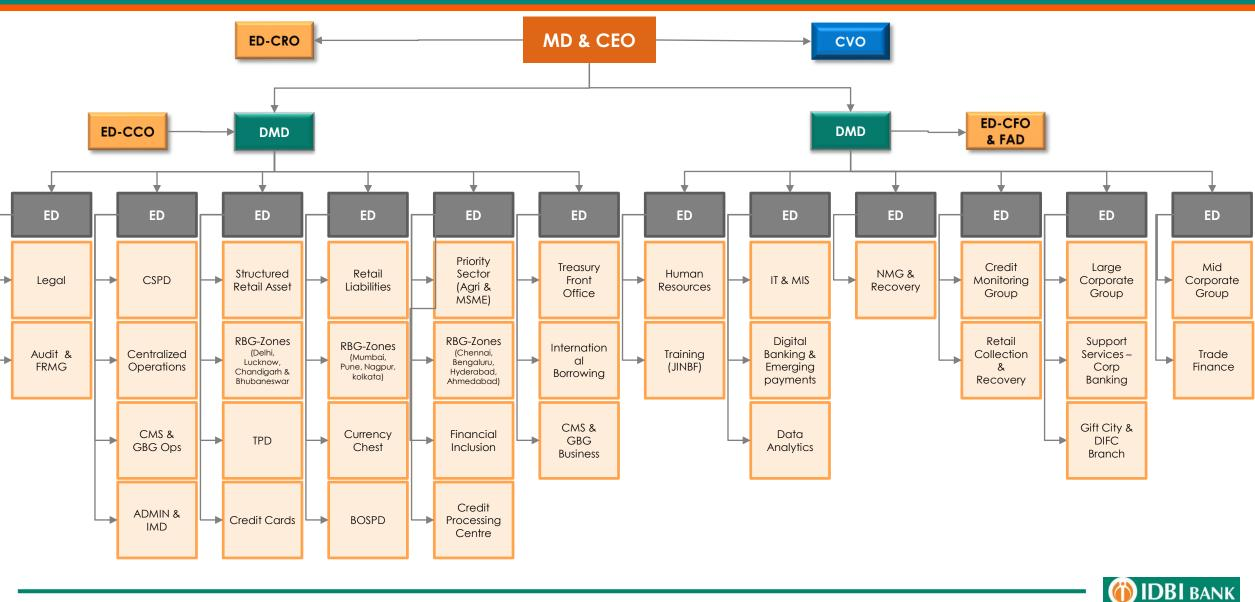




- LIC completed acquisition of 51% controlling stake in IDBI Bank on January 21, 2019, making it the majority shareholder of the Bank
- Demonstrated Capital Support
 - ❖ LIC and Government of India have infused a combined capital of Rs. 437.89 Bn during the period FY18-FY20 in the Bank
- Board of Directors comprises eminent personalities from diverse fields
 - ❖ Mr. Mangalam Ramasubramanian Kumar (Chairman at LIC of India) is the Non-Executive Part-time Chairman of the Board of Directors
 - Two Government of India Nominee directors
 - One LIC Nominee Director
 - Seven Independent Directors
- RBI has stipulated that LIC shall bring down its stake in the Bank over a period of 12 years to 40% of the total voting paid-up equity capital of the Bank (i.e. December 31, 2030)



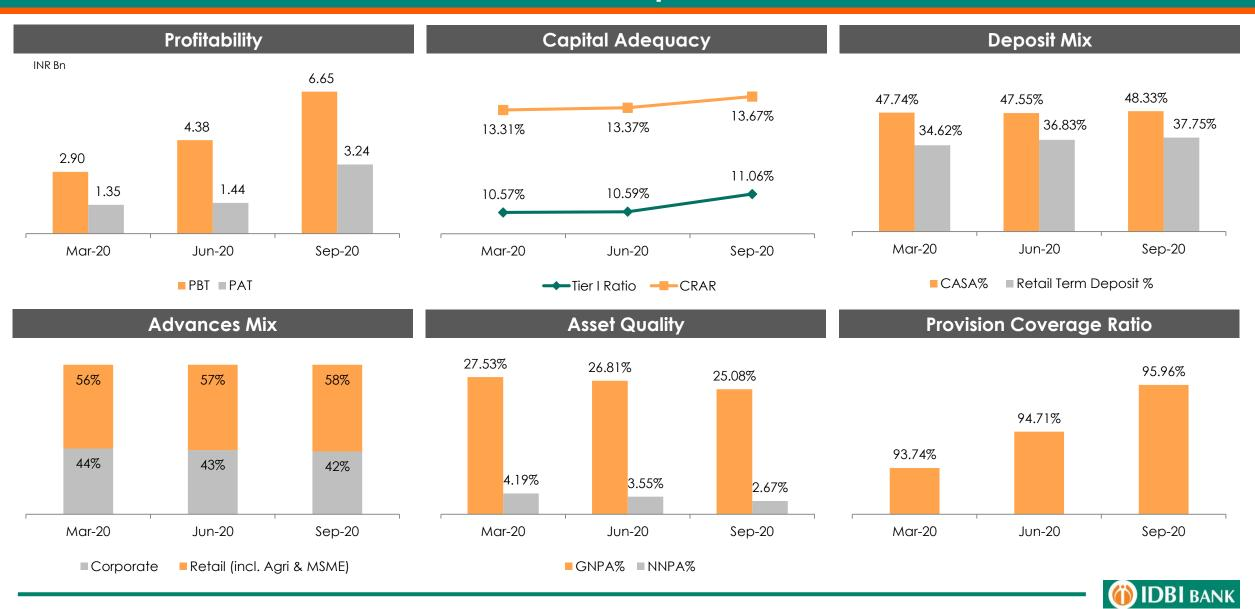
Verticalization of the Organization Structure



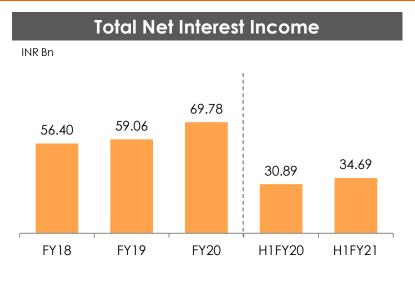
Key Business Highlights

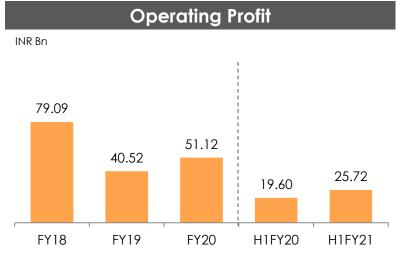


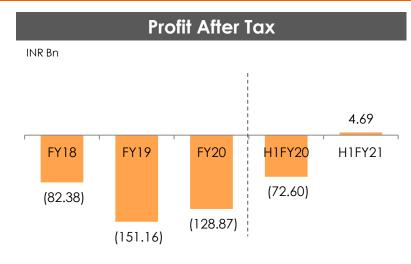
Turnaround in the Bank over the last few quarters

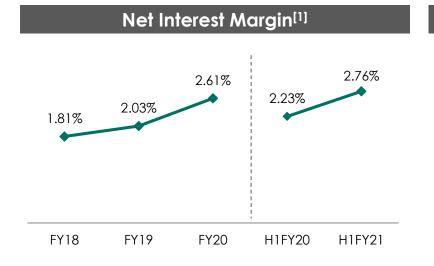


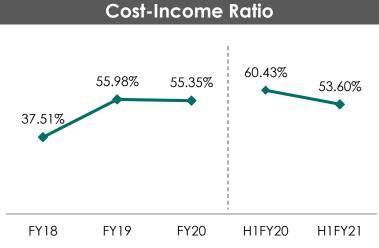
Improving Financial Position

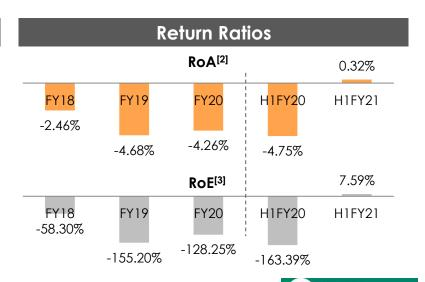










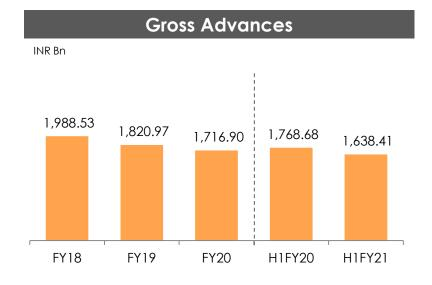


^{1.} Net interest margin is the difference of interest earned and interest expended divided by average interest-earning assets

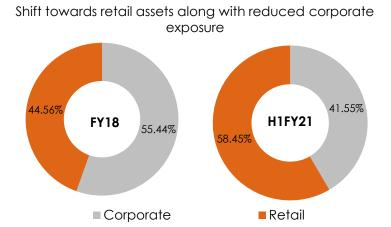
Return on Assets is profit after tax / average assets

^{3.} Return on Equity is profit after tax / networth (excluding revaluation reserve & intangible assets)

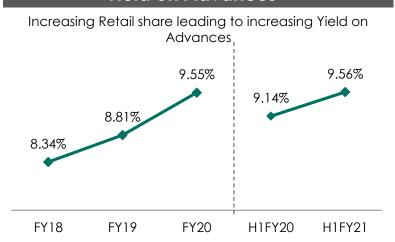
Retail Focused Asset Book



Gross Advances Mix



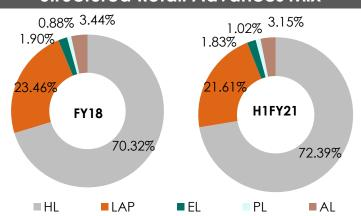
Yield on Advances^[1]







Structured Retail Advances Mix

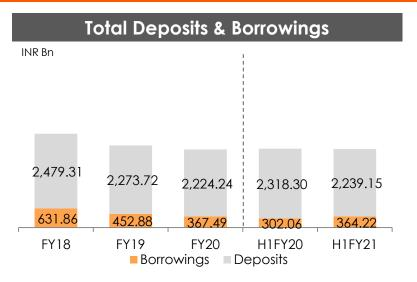


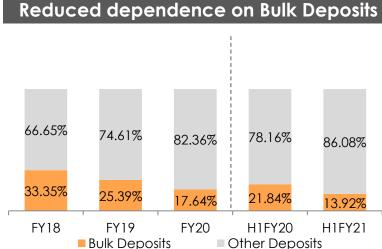
- The Bank intends to capture an even larger share of the retail banking space by expanding its portfolio of retail banking
- Focus on Government initiated schemes such as Guaranteed Emergency Credit Line, PM SVANidhi), Agriculture Infra Fund, Credit Guarantee Scheme for Sub-ordinated Debt etc. for ramping up the portfolio.
- Tie-up with LICHFL-FSL as Corporate DSA for sourcing under identified MSME/Agri product

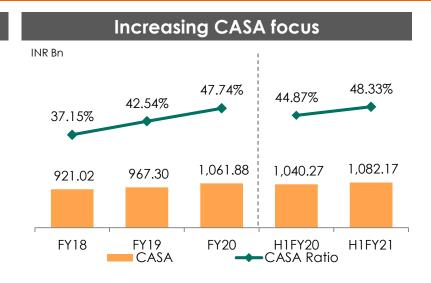


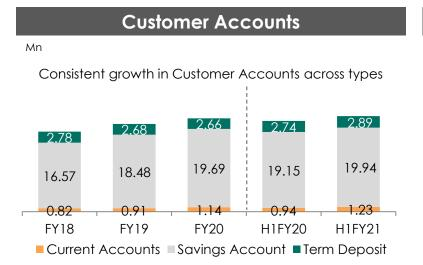
^{1.} Yield is Interest income on advances/average advances. Previous period ratios have been re-calculated considering re-grouping/re-classification impacts.

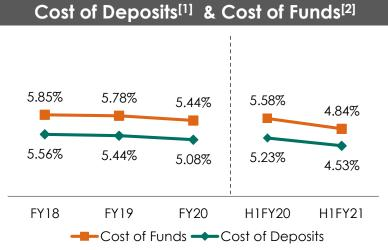
Growing focus on low cost CASA Deposits











- The Bank aims to continue diversifying away from its historic reliance on bulk deposits by growing its low-cost CASA deposits
- Retail customer-specific orientation will result in an increase in CASA deposits, which will expand its pool of low-cost funding



^{1.}Cost of deposits is Interest on deposits divided by average deposits

^{2.}Cost of funds is interest expense divided by average interest-bearing liabilities (i.e. deposits & borrowings

Stable Capital Base





Improving Asset Quality

	NPA Movemen	nt			
INR Bn	FY18	FY19	FY20	H1FY20	H1FY21
Opening Balance	447.53	555.88	500.28	500.28	472.72
Add:					
a. First Time NPA	356.05	152.81	83.84	55.45	1.01
b. Increase in existing NPA	27.46	29.27	26.38	11.01	1.41
Less:					
c. Settled	68.40	64.43	65.56	19.63	25.49
d. Up-gradation	81.61	14.07	12.86	6.63	0.72
e. Written off	125.15	159.18	59.36	19.95	38.02
Closing Balance	555.88	500.28	472.72	520.53	410.91
Gross NPA %	27.95%	27.47%	27.53%	29.43%	25.08%
Net NPA %	16.69%	10.11%	4.19%	5.97%	2.67%
PCR%	63.40%	82.88%	93.74%	91.25%	95.96%

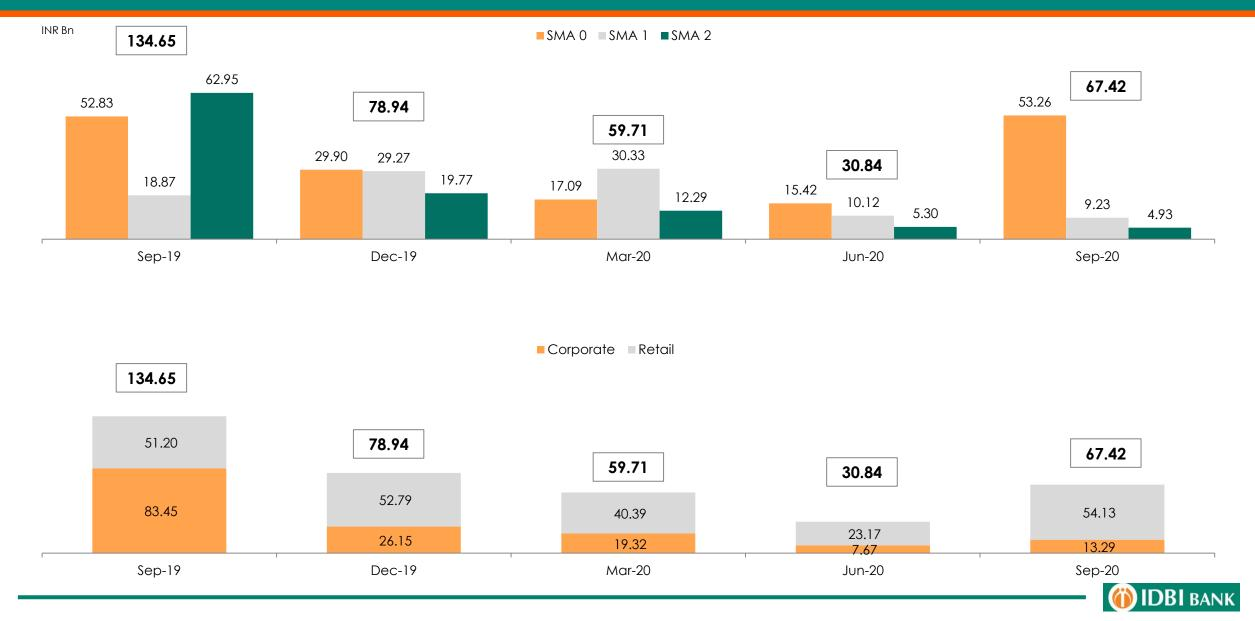
0
Ñ
0
3
Ö
30
Q
Φ
Š
o
0
S
as
\Box
0
Œ
S

Category	Gross NPA	Provision	Net NPA	Provision %
Sub Standard Assets	11.91	4.55	7.36	38%
-of which 100% provided	0.45	0.45	-	100%
Doubtful-1 Assets	28.97	19.94	9.03	69%
-of which 100% provided	14.16	14.16	-	100%
Doubtful-2 Assets	126.34	109.11	17.23	86%
-of which 100% provided	66.11	66.11	-	100%
Doubtful-3 Assets	76.35	76.35	-	100%
Loss Assets	167.34	167.34	-	100%
Total	410.91	377.28	33.63	92%
Retail	60.20			
Corporate	350.71			

Technical Written off Book	412.80
Retail TWO	26.57
Corporate TWO	386.23



SMA Position



Compliance with Prompt Corrective Action (PCA) Matrix

The Bank is on track toward full compliance with the RBI's parameters under the "Prompt Corrective Action" regime, and intends to pursue an exit from that regime in due course

Criteria	Indicator		Risk IDBI-Actu		Risk		IDBI-Actual			
Ciliena	maicaioi	Threshold 1 (T1)	Threshold 2 (T2)	Threshold 3 (T3)	Mar-18	Mar-19	Mar-20	Jun-20	Sep-20	
Capital (Breach of either CRAR	CRAR+CCB (9%+2.5%)	<11.5% but >=9%	<9% but >7.5%	<7.5%	10.41%	11.58%	13.31%	13.37%	13.67%	Complied With
or CET1 Ratio to trigger PCA)	CET 1+CCB (5.5+2.5)=8%	>=6.375% but <8%	>=4.875% but <6.375%	<4.875%	7.42%	8.91%	10.54%	10.59%	11.06%	Complied With
Asset Quality	NNPA Ratio	>=6% but <9%	>=9% but <12%	>=12%	16.69%	10.11%	4.19%	3.55%	2.67%	Complied With
Profitability	ROA (should be positive)	-ve ROA for 2 consecutive yrs	-ve ROA for 3 consecutive yrs	-ve ROA for 4 consecutive yrs	-ve ROA	-ve ROA	0.18%	0.20%	0.43%	T3 Complied With for last 3 consecutive quarters
Leverage	Leverage Ratio	<=4.0 but >=3.5	<3.5		4.25%	4.61%	4.97%	5.05%	5.09%	Complied With



Covid-19 Related Policy Reforms



Important announcements since the onset of COVID-19

Policy environment was made conducive beginning March 2020 when the RBI and the Government were able to correctly anticipate the economic downturn following the outbreak of COVID-19

- The RBI significantly reduced the reportate to 4% in May 2020 and injected a large amount of liquidity of approximately 3.9% of GDP.
- With 100 bps cut in CRR, 155 bps cut in reverse repo and increase in MSF to 3% of net demand and time liabilities, attempts were afloat to enhance credit flow in the economy and provide banks with increased access to funds
- The RBI deferred the implementation of the last tranche of 0.625 per cent. of the Capital Conservation Buffer (CCB) from September 30, 2020 to April 1, 2021 and deferred the implementation of Net Stable Funding Ratio (NSFR) guidelines from September 30, 2020 to April 1, 2021
- A window provided under the Prudential Framework for Resolution of Stressed Assets Directions 2019 to enable lenders to implement a resolution plan in respect of eligible corporate exposures without change in ownership as well as personal loans for borrowers having stress on account of COVID-19, while classifying such exposures as 'Standard', subject to specified conditions
- The Union Government of India, in announcements from May 12 to May 17, 2020, declared a series of measures across sectors as a part of a Special Economic Package of more than INR 20 trillion – 'Atma Nirbhar Bharat Abhiyan' to mitigate the impact of COVID-19

RBI expects a combination of fiscal, monetary and administrative measures currently undertaken to create conditions for a gradual revival in activity in the second half of FY2020-21



Covid-19 Provisioning by the Bank

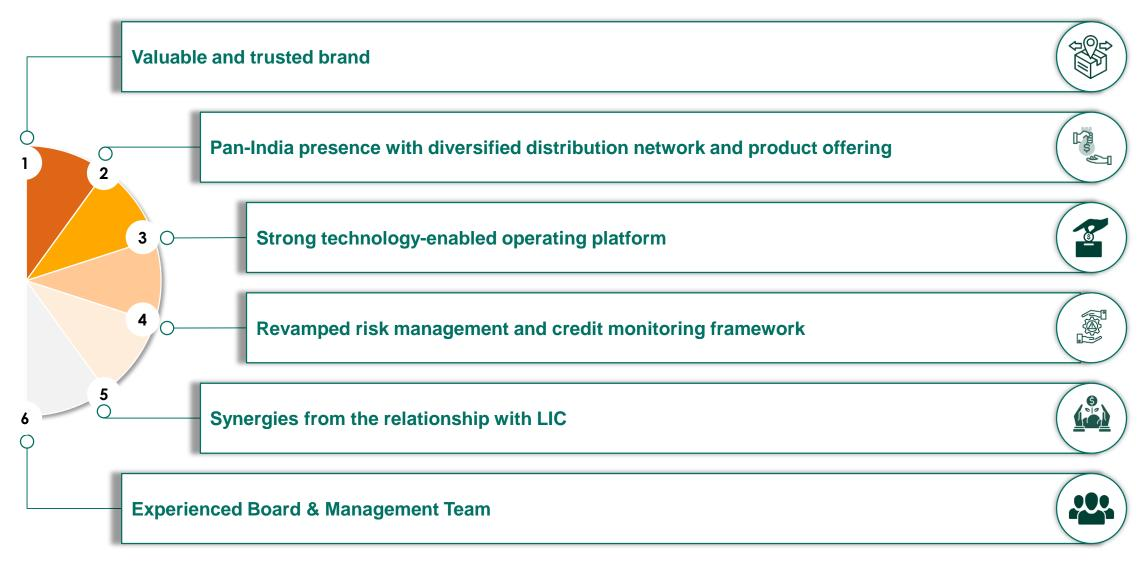
- In accordance with the RBI guidelines relating to 'COVID-19 Regulatory Package' the Bank has granted a moratorium on the payment of installments and or interest, as applicable, falling due between March 1, 2020 and August 31, 2020 to eligible borrowers classified as Standard, even if overdue, as on February 29, 2020, without considering them as restructuring.
- The Bank has made a total cumulative provision of Rs. 7.06 Bn which is more than minimum required as per the RBI guidelines.
 - Bank has made COVID 19 related provision of Rs 2.47 Bn in March 2020 quarter and Rs 1.89 Bn in June 2020 quarter cumulative COVID 19 related provision of Rs. 4.36 Bn as at September 30, 2020). The provision made by the Bank is more than minimum required as per the RBI guidelines.
 - In response to RBI Resolution framework for COVID -19 related stress, the Bank has made provision of Rs. 2.7 Bn towards the expected provisioning requirement for cases to be restructured under the Resolution framework.
- An **additional provision of Rs. 0.31 Bn** has been created under Provision for Standard Assets and interest of Rs. 0.16 Bn has been reversed for the overdue interest on the accounts not classified as NPA as per RBI circular.



Strengths



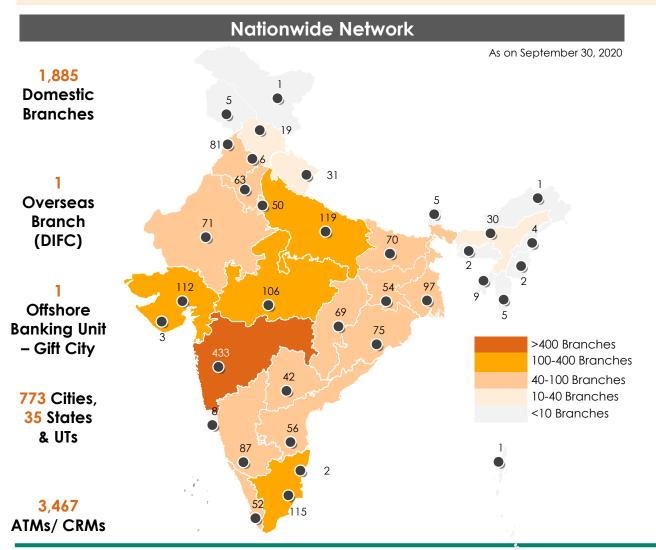
Strengths





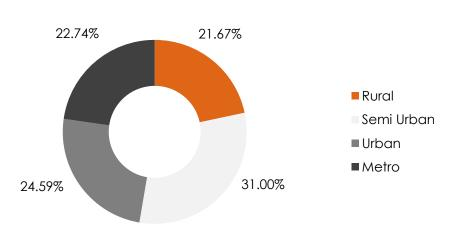
Pan-India presence with diversified distribution network and product offering

Extensive distribution network allows the Bank to serve a large and growing customer base throughout India



Branch Distribution

As on September 30, 2020



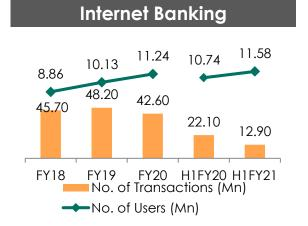
- Through broad physical and digital distribution network, the Bank offers a full range of banking products and services
- The network is important in cross-selling the transaction banking business to generate additional fee-based income
- Provides access to an extensive retail depositor base, which give a funding depth and a relatively low-cost deposit pool

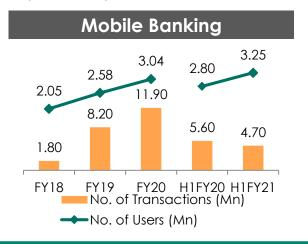


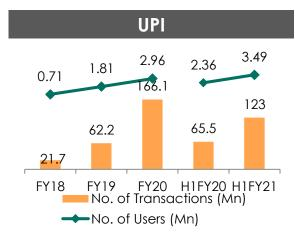
Strong technology-enabled operating platform

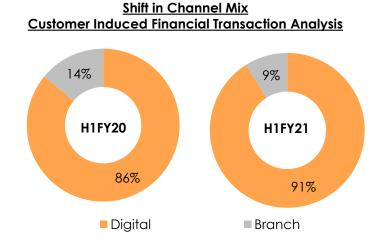
Bank has made significant investments in technology and digital analytics to transform its operating architecture into a strong, technology enabled digital operating platform

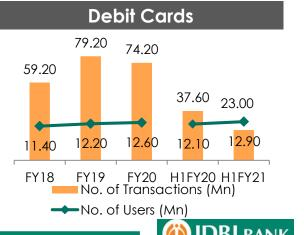
- Digital infrastructure of has been strengthened and revamped for smooth, convenient, safe & secure Banking experience
- Designated one officer at every retail branch as a 'Digital Guru' to act as a single point of contact for all digital product related queries
- Updated the mobile banking app 'GO Mobile+', availability in regional languages and revamped the internet banking to an upgraded version
- 3-in-1 IDBI BHIM Digital POS Application where payments can be accepted through VPA, BHIM QR & AePS
- All Debit Cards, World Currency Cards, Cash and Gift Cards have been upgraded to EMV chipenabled cards along with 'PayWave' (Tap-n-Go) transaction facility











Revamped risk management and credit monitoring framework

The Bank remains committed to continue investing in stronger risk management and analytical capabilities to better analyze, monitor and mitigate credit risks



Strengthened the risk management and internal control capabilities by reviewing and improving its policies



Introduced advanced risk management tools, including IT-enabled credit risk modeling, industry studies, risk analytics, value-at-risk limitation, risk mitigation and validation procedures as part of its routine credit analysis and credit monitoring procedures



Segregated the credit underwriting function from its sales departments, implemented upfront credit analysis parameters for better risk assessment of non-schematic loan proposals, and rolled out expert scorecards for various MSME schematic products



Digitally-enabled the asset liability management, loan origination and processing, cash management and financial reporting areas



Dedicated team for offsite monitoring of standard loan portfolio to arrest onset of stress in SMA 0, 1, 2 and Early Warning Signal Accounts



Special Credit Monitoring Group is responsible for development/maintenance of system-based data analytics and escalation mechanism



Monitoring of operational risks across various functions through Key Risk Indicators and Risk and Control Self-Assessment frameworks.



Regular meetings of the Information Security Steering Committee to gauge strengths and weaknesses of the information security



A robust and resilient Business Continuity Management System in place. Bank's BCMS is ISO 22301:2012 certified



Synergies from the relationship with LIC

LIC, a major state-owned insurance group and investment corporation in India, provides the Bank with a significant pool of customers from which to cross-sell its banking products and other financial services



- Sale of LIC policies through Bank's branches & sourcing LICI's P&GS products through select Branches of IDBI Bank
- During FY20, Bank was able to cross-sell over 67,660 LIC policies and during H1FY20, Bank was able to cross-sell over 27,050 policies to its customers



- LIC renewal Premium Collection through Retail Branches, Internet Banking & Direct Debit Facility
- Providing POS terminals at LIC Branches and LIC Premium Collection Points to facilitate collections of LIC
- Supporting collection and payments of all major categories of LIC accounts and departments



- Launched Salary Accounts for Agents and Employees of LIC & its subsidiaries
- Retail Loan Products for LIC Employees, Agents and staff of subsidiaries
- CASA/SRA Business Drive for reaching out to LIC Premium Paying Customers



Other initiatives under progress

- Setting up of E-lobby, ATMs and Branches in LIC premises
- Enabling IDBI Bank Branches to provide basic services to LIC Policy holder
- Facility of online loan against LIC policy by way of providing online Surrender value and assignment
- LIC renewal premium collection through UPI gateway



Strategies



Strategies



Focus on leveraging the operational flexibility post reclassification as private sector bank



Diversify the Bank's asset portfolio by increasing the Bank's retail assets



Optimize risk management processes, decrease NPA levels and increase recoveries



Increase the Bank's share of fee-based income



Broaden the Bank's funding base and reduce its cost of deposits



Increase business synergies with LIC



Focus on digital platforms



Annexures



Balance Sheet

Figures in INR Bn

Balance Sheet	FY18	FY19	FY20	H1FY20	H1FY21
LIABILITIES					
Capital	30.84	77.36	103.81	77.36	103.81
Reserve & Surplus	181.26	298.75	236.44	226.16	241.17
Deposits	2479.31	2273.72	2224.24	2318.30	2239.15
Borrowings	631.86	452.88	367.49	302.06	364.22
Other Liabilities & Provisions	177.53	100.07	67.30	212.79	106.04
TOTAL	3500.80	3202.78	2999.28	3,136.67	3,054.39
ASSETS					
Cash & Balance with RBI	131.64	127.30	105.39	224.96	92.05
Bal. with banks & money at call and short notice	205.22	85.03	198.92	77.84	275.98
Investments	916.06	930.73	817.80	887.82	877.06
Advances	1717.40	1467.90	1298.42	1327.18	1261.03
Fixed Assets	67.71	82.31	81.29	81.91	79.53
Other Assets	462.77	509.51	497.46	536.96	468.74
TOTAL	3500.80	3202.78	2999.28	3,136.67	3,054.39



Profit & Loss Statement

Figures in INR Bn

Profit & Loss Statement	FY18	FY19	FY20	H1FY20	H1FY21
INCOME					
Interest Earned	230.27	220.71	208.25	102.89	95.87
Other Income	70.14	33.00	44.70	18.65	20.75
Total Income	300.40	253.72	252.95	121.54	116.62
EXPENDITURE					
Interest Expended	173.86	161.66	138.47	72.00	61.18
Operating Expenses	47.45	51.54	63.36	29.94	29.72
Total Expenses	221.31	213.19	201.83	101.94	90.90
Operating Profit	79.09	40.52	51.12	19.60	25.72
Provisions & Contingencies	161.47	191.68	179.99	92.20	21.03
Net Profit/ Loss from Ordinary Activities after Tax	-82.38	-151.16	-128.87	-72.60	4.69



Key Ratios

Key Ratios	FY18	FY19	FY20	H1FY20	H1FY21
CASA %	37.15%	42.54%	47.74%	44.87%	48.33%
GNPA %	27.95%	27.47%	27.53%	29.43%	25.08%
NNPA %	16.69%	10.11%	4.19%	5.97%	2.67%
PCR %	63.40%	82.88%	93.74%	91.25%	95.96%
CRAR %	10.41%	11.58%	13.31%	11.98%	13.67%
Cost of Deposits	5.56%	5.44%	5.08%	5.23%	4.53%
Cost of Funds	5.85%	5.78%	5.44%	5.58%	4.84%
Yield on Advances	8.34%	8.81%	9.55%	9.14%	9.56%
Net Interest Margin	1.81%	2.03%	2.61%	2.23%	2.76%
Credit Cost	9.06%	13.15%	6.59%	10.77%	0.37%
Cost to Income Ratio	37.51%	55.98%	55.35%	60.43%	53.60%



Thank You



